









the UK 2022 census of consultant physicians

Produced by the RCP Medical Workforce Unit on behalf of the Federation of Royal Colleges of Physicians






The number of doctors in the UK













*data provided by the Joint Royal Colleges of Physicians Training Board







Who responded to the census survey?






The 2022 census survey was sent to **19,187** physicians



5,224 physicians responded







*data on SAS doctor responses will be published later in 2023







Consultant responses by country Response rate for each nation 31% 471 responses 25% 125 responses 28% England responses 27% 4,162 responses











The following slides explore data and trends from the 2022 census data.

They focus on consultant physicians currently in NHS practice across the UK, and some charts include higher specialty trainees (where indicated). Some additional data on doctors who did not respond to the census were gathered from triangulation with the GMC, three royal college membership databases and JRCPTB.





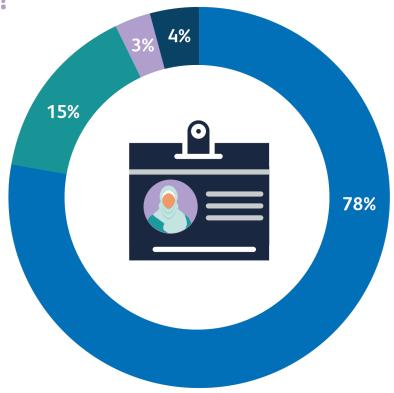




Who employs consultants?



- NHS
- Academic (+/- NHS contract)
- Joint NHS-other (eg hospice)
- Other (incl hospices, royal colleges and specialist societies, etc)





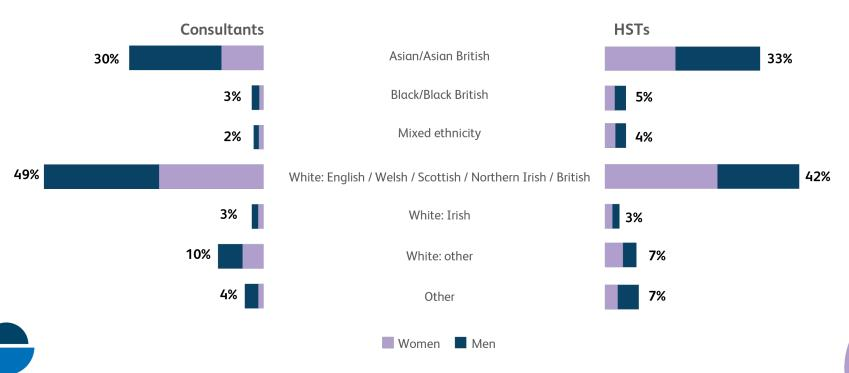






Ethnicity and sex of doctors in the UK





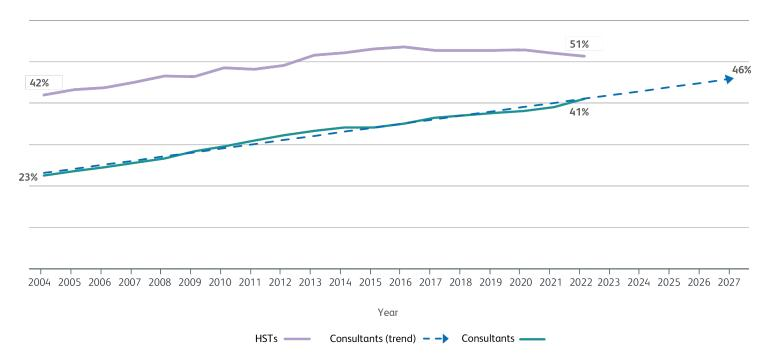






Women in the workforce over time









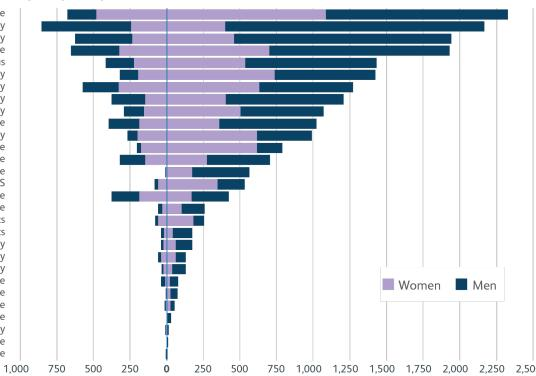


The number of doctors by specialty





Geriatric medicine Cardiology Gastroenterology and hepatology Respiratory medicine Endocrinology and diabetes mellitus Medical oncology Haematology Neurology Rheumatology Renal medicine Dermatology Palliative medicine Acute internal medicine General internal medicine Genitourinary medicine and HIV/AIDS Infectious diseases and tropical medicine Rehabilitation medicine Clinical genetics Clinical pharmacology and therapeutics Clinical neurophysiology Allergy and immunology Paediatric cardiology Sport and exercise medicine Nuclear medicine Audiovestibular medicine Stroke medicine Medical ophthalmology Metabolic medicine Aviation and space medicine



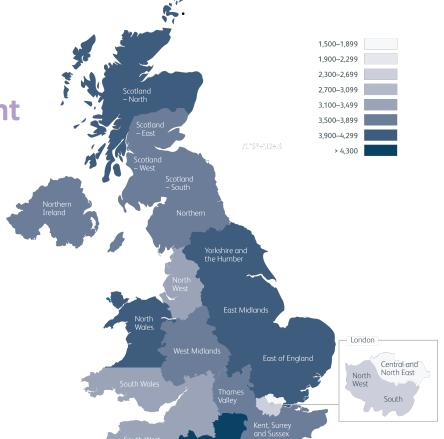








Regional population per one full-time equivalent consultant







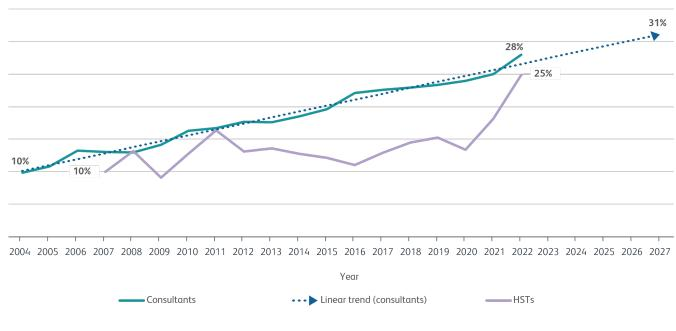






Less-than-full-time working over time with expected trend for consultants to 2027







Less-than-full-time only: excludes full-time doctors working flexibly

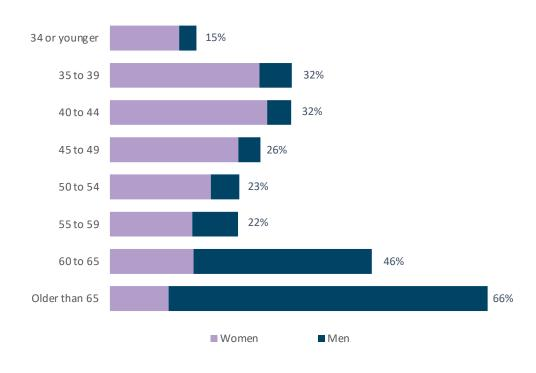






Proportion of consultants who work less than full time







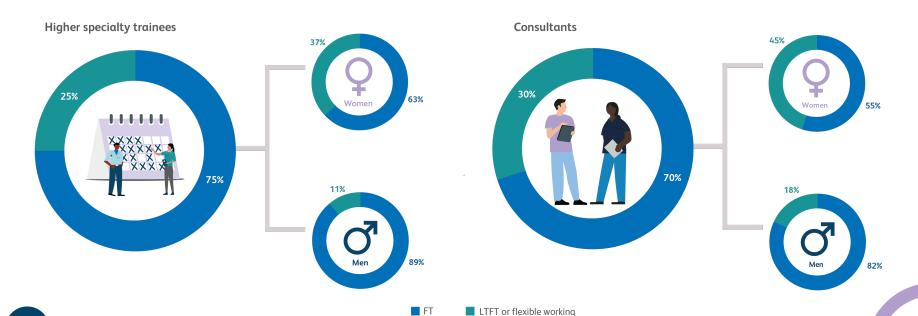






Full-time vs less than full time and flexible working









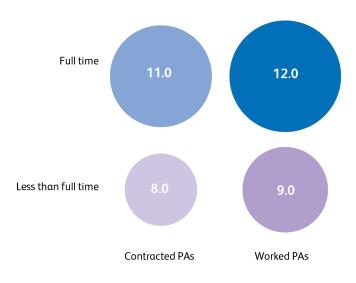


Median contracted and programmed activities (PAs) of consultants



Median contracted and worked PAs





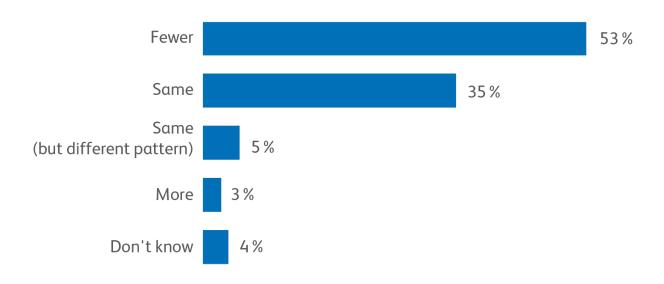






Do consultants want to work fewer, more or the same number of PAs in future?







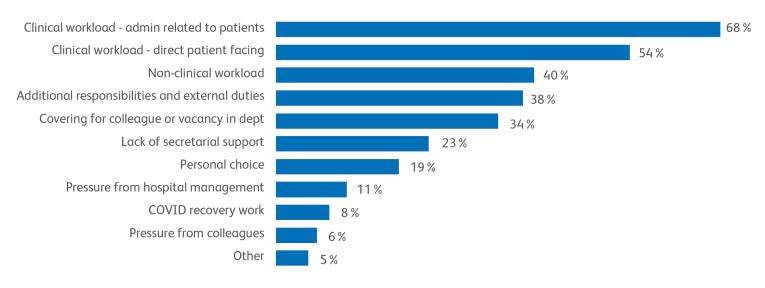






Reasons why consultants work more than their contracted hours









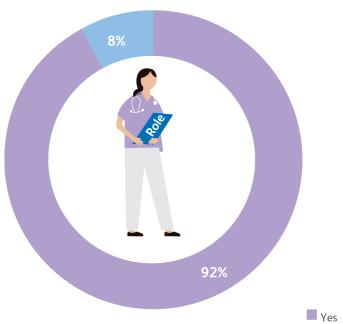




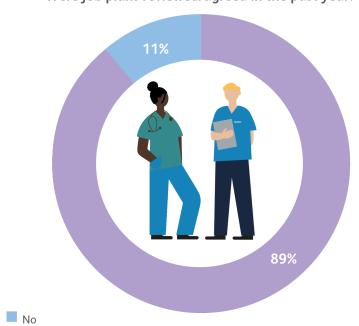
Job plans







Were job plans reviewed/agreed in the past year?







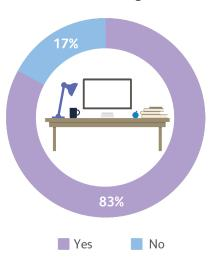




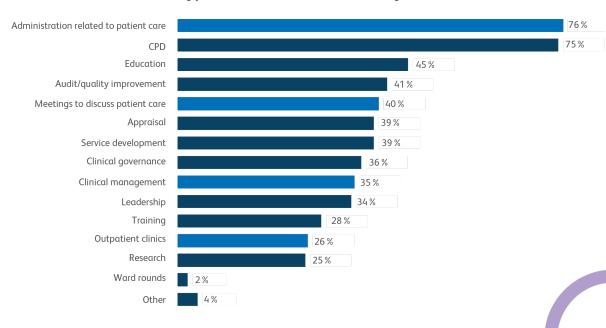
Remote working



Consultants undertaking some work remotely



Type of work undertaken remotely









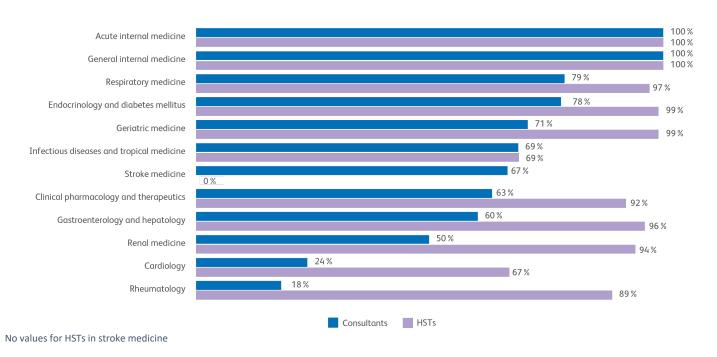




Highest-contributing specialties to acute/GIM work



(based on % of doctors undertaking work, not specialty size)









Filling the gaps





reported daily or weekly trainee rota gaps



of consultants reported they have at least one consultant vacancy not covered by a locum



reported that a consultant vacancy went out to advert but was not filled



felt that rota gaps have an impact on patient care mostly affecting access to outpatient care



reported another health professional being appointed in place of a consultant





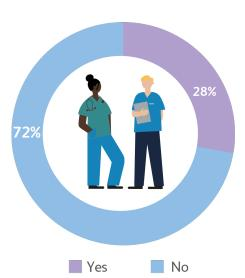




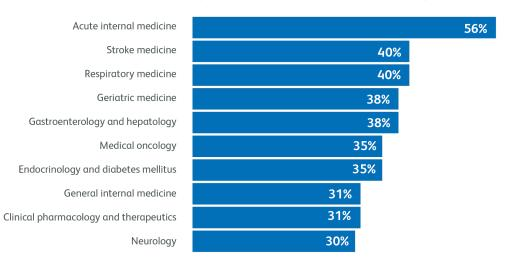
Working with physician associates



28% of consultants said they work with physician associates




Specialties that work most often with physician associates





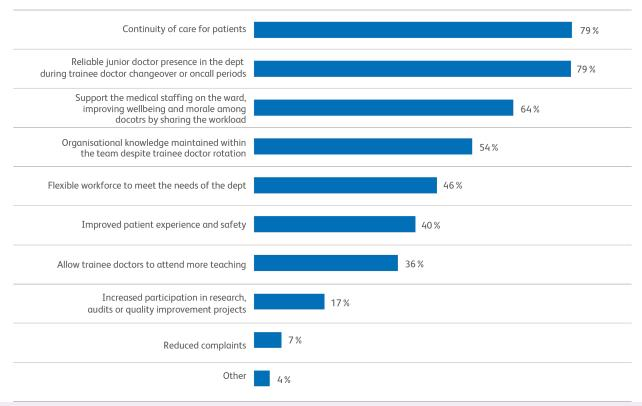






Benefits of working with physician associates







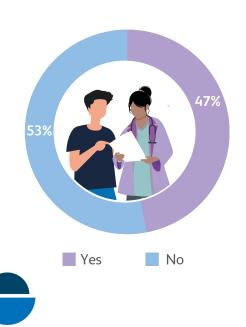




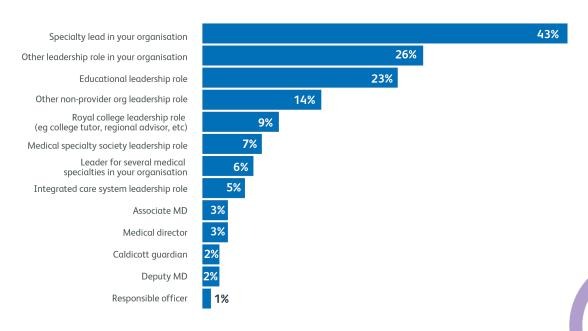


Leadership roles

Consultants in leadership role



Type of leadership role



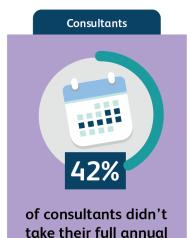


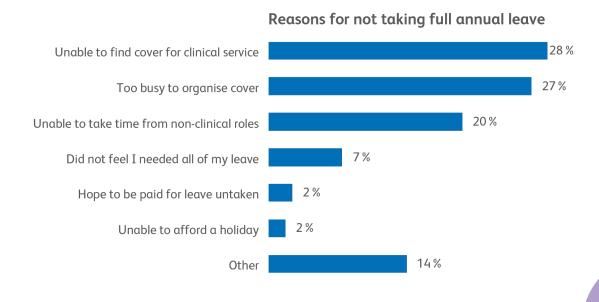




Taking annual leave













leave allocation

for the past year.



1 in 5 consultants are at risk of burnout





^{*}Defined as those with three or more high scores for the negative questions in the Maslach Inventory





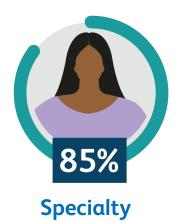




Consultants and job satisfaction

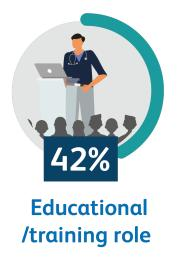


% who said they 'always' or 'often' felt satisfied with different areas of their work













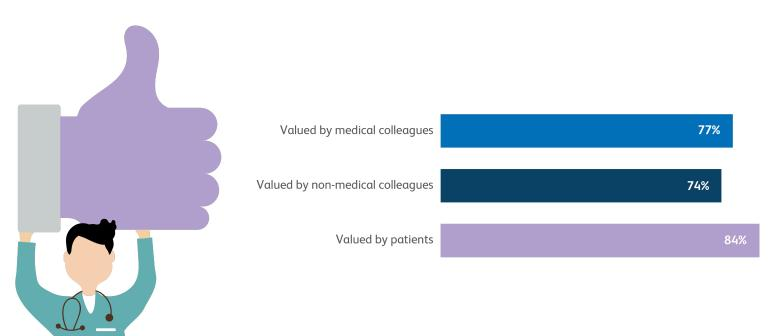




Consultants and feeling valued

% who said they felt valued 'almost always' or 'most of the time'













Key trends from the 2022 census























Do get in touch medicalworkforce.unit@rcp.ac.uk





